

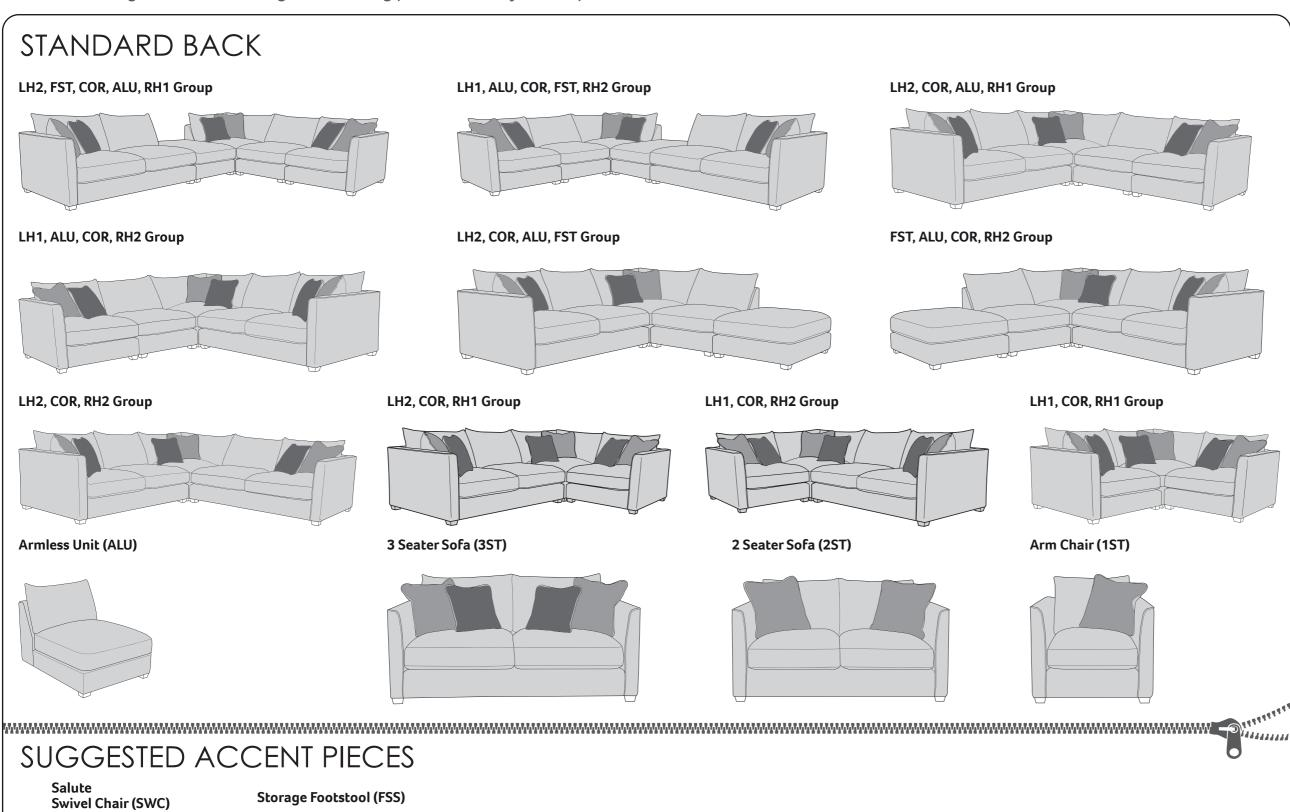
Carter Collection

LH2. COR, RH2 corner group shown in Polly Cotton (Cover 1), Asra Earth (Cover 2) and Duke Bottle Green (Cover 3).

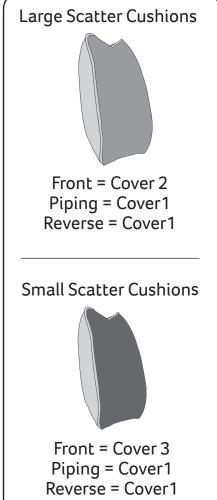


CARTER COVER GUIDE - STANDARD BACK

Please use this guide when ordering the following pieces to clarify cover options.











CARTER DIMENSIONS (CM)

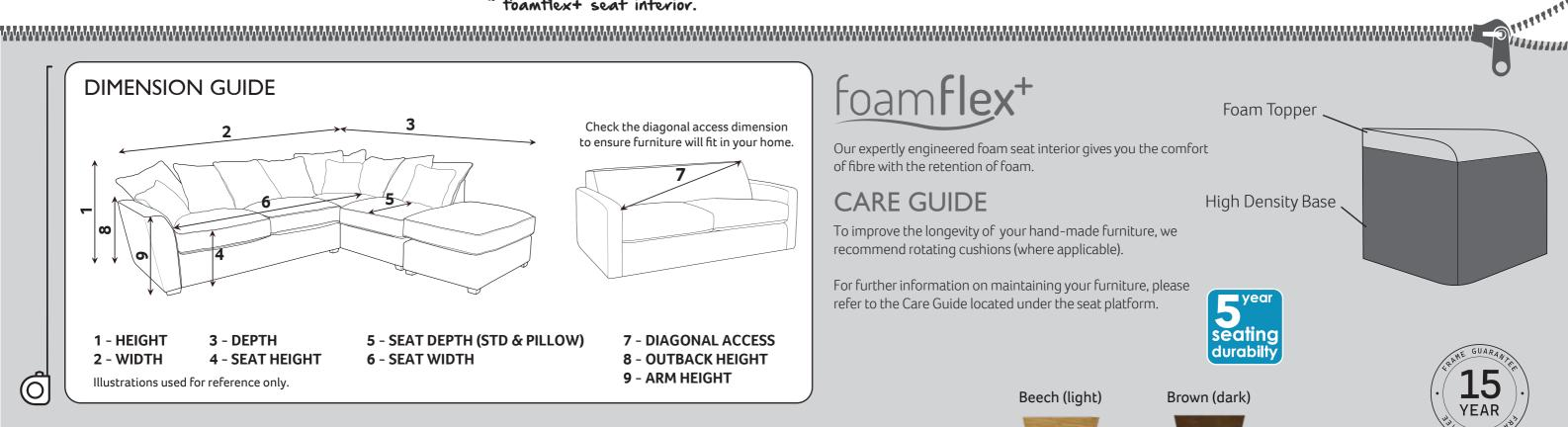
AVAILABLE PIECES	HEIGHT 1	WIDTH 2	DEPTH 3	SEAT HEIGHT 4	SEAT DEPTH (STD) 5	SEAT WIDTH 6	ACCESS DIAGONAL 7	OUTBACK HEIGHT 8	ARM HEIGHT 9	WEIGHT (KG)	SCATTER CUSHION NO.
LH2, FST, COR, ALU, RH1 GROUP or LH1, ALU, COR, FST, RH2 GROUP	86	347	267	47	66	N/A	N/A	67	67	167	3 Large, 3 Small
LH2, COR, ALU, RH1 GROUP or LH1, ALU, COR, RH2 GROUP	86	269	267	47	66	N/A	N/A	67	67	149	3 Large, 3 Small
LH2, COR, ALU, FST GROUP or FST, ALU, COR, RH2 GROUP	86	269	258	47	66	N/A	N/A	67	67	131	2 Large, 2 Small
LH2, COR, RH2 GROUP	86	269	269	47	66	N/A	N/A	67	67	140	3 Large, 3 Small
LH2, COR, RH1 GROUP or LH1, COR, RH2 GROUP	86	269	192	47	66	N/A	N/A	67	67	124	3 Large, 3 Small
LH1, COR, RH1 GROUP	86	192	192	47	66	N/A	N/A	67	67	108	3 Large, 3 Small
LH2/RH2 UNIT	86	164	105	47	66	155	194	67	67	52	1 Large, 1 Small
LH1/RH1 UNIT	86	87	105	47	66	78	136	67	67	36	1 Large, 1 Small
COR: CORNER UNIT	86	105	105	47	66	66	144	67	N/A	36	1 Large, 1 Small
ALU: ARMLESS UNIT	86	75	105	47	66	75	129	67	N/A	25	N/A
LARGE FOOTSTOOL (FST)	47	78	105	N/A	N/A	N/A	128	N/A	N/A	18	N/A
3 SEATER SOFA (3ST)	86	173	105	47	66	153	199	67	67	63	2 Large 2 Small
2 SEATER SOFA (2ST)	86	153	105	47	66	133	182	67	67	56.5	2 Large
ARM CHAIR (1ST)	86	97	105	47	66	77	140	67	67	44	1 Large
ACCENT PIECES											
SALUTE SWIVEL CHAIR (SWC)	100	90	98	58	60	55	121	N/A	N/A	25.5	1
STORAGE FOOTSTOOL (FSS)	45	63	50	N/A	N/A	N/A	75	N/A	N/A	12.5	N/A

Each unit is fully upholstered, with hidden crocodile clips making them suitable for individual use. Fold down arm 90 degrees Insert into bracket

- * Hardwood & composite board frame.
- * Donelled, screwed, glued & stapled joinery.
- * Light and Dark Wood foot options.

- * Reversible fibre filled backs for added comfort.
- * Feather filled scatter cushions included.
- * Optional extra fibre bolster available.
- * foamflex+ seat interior.

- * Serpentine seat springs & silent wire.
- * Elasticated back webbing.




foamflex+ Foam Topper Our expertly engineered foam seat interior gives you the comfort of fibre with the retention of foam. **CARE GUIDE** High Density Base 、 To improve the longevity of your hand-made furniture, we recommend rotating cushions (where applicable). For further information on maintaining your furniture, please refer to the Care Guide located under the seat platform.

FOOT OPTIONS:



Beech (light)



durabilt

